Experimental Astroparticle Physics (a short introduction) Alessandro De Angelis MPI Munich; LIP/IST Lisboa

Lund 2011

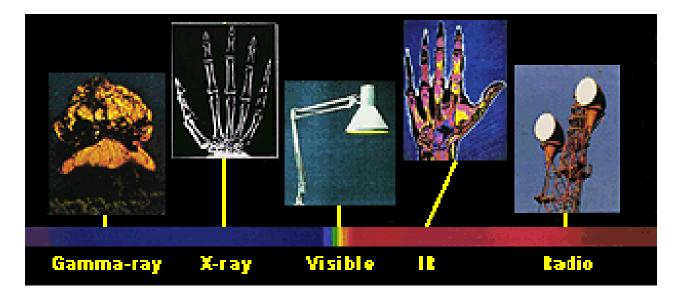
Part 4

IV

Detectors for multimessanger astrophysics

We see only partly what surrounds us

- We see only a narrow band of colors, from red to purple in the rainbow
- Also the colors we don't see have names familiar to us: we listen to the radio, we heat food in the microwave, we take pictures of our bones through X-rays...

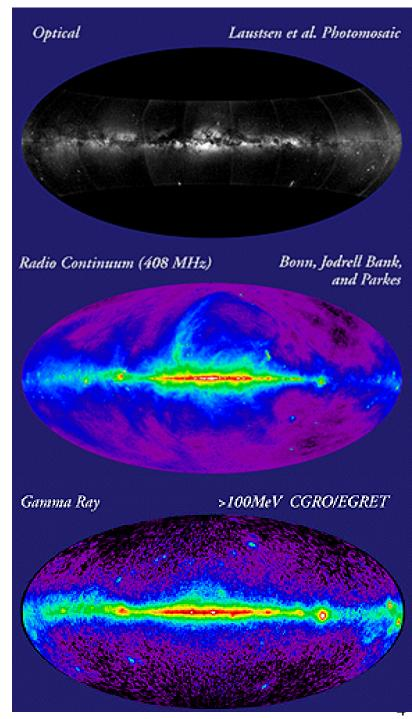


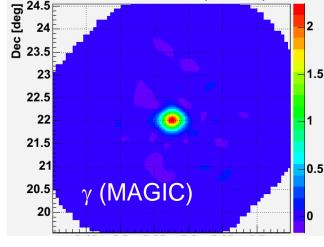
The universe we don't see

• When we take a picture we capture light

(a telescope image comes as well from visible light)

- In the same way we can map into false colors the image from a "X-ray telescope"
- This can show (shows!) new objects...




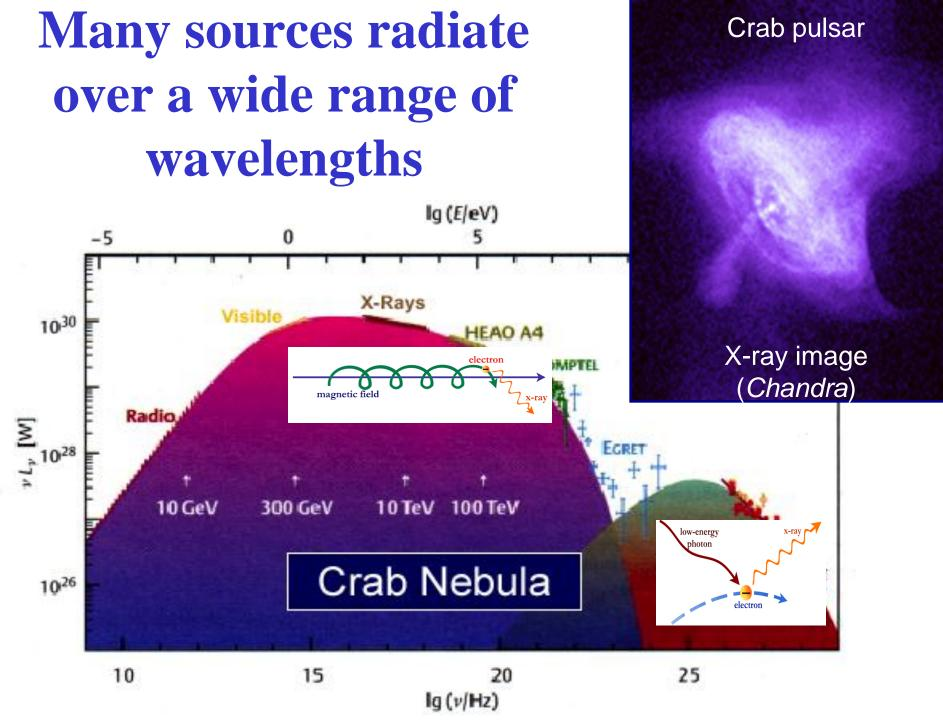


Crab Nebula

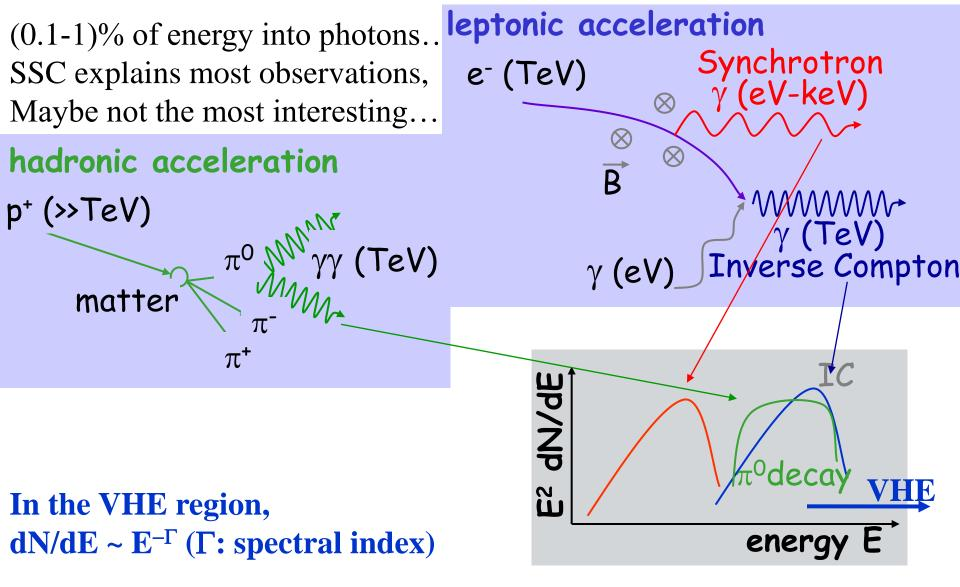
(SN 1054)

Or clarify the operation of known objects



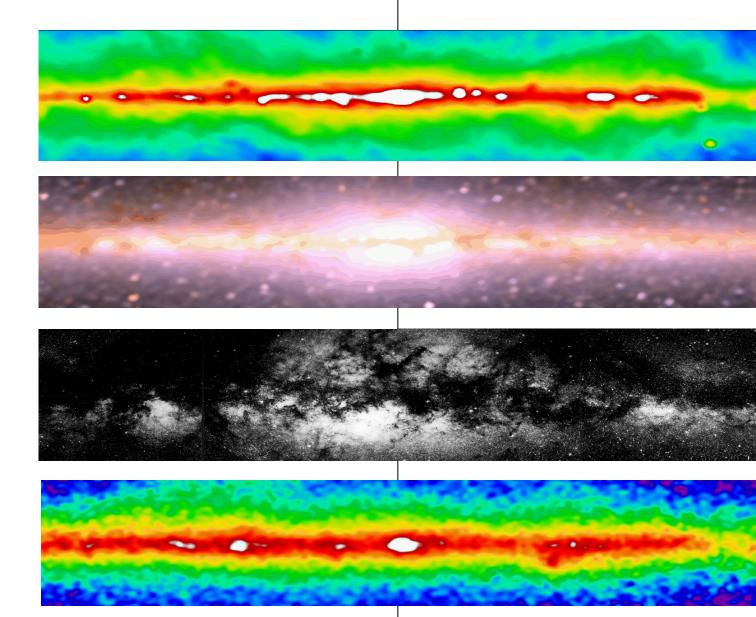


Origin of γ rays from gravitational collapses SSC: a (minimal) standard model



7/81

Centre of Galaxy in Different Photon Wavelengths



Radio 408 Mhz

Infrared 1-3 μm

Visible Light

Gamma Rays

Surprises in history of astrophysics

New instruments often give unexpected results:

Telescope	User	date	Intended Use	Actual use	
Optical	Galileo	1608	Navigation	Moons of Jupiter	
Optical	Hubble	1929	Nebulae	Expanding Universe	
Radio	Jansky	1932	Noise	Radio galaxies	
Micro-wave	Penzias, Wilson	1965	Radio-galaxies, noise	3K cosmic background	
X-ray	Giacconi	1965	Sun, moon	neutron stars accreating binaires	
Radio	Hewish,Bell	1967	Ionosphere	Pulsars	
γ-rays	military	1960?	Thermonuclear explosions	Gamma ray bursts	

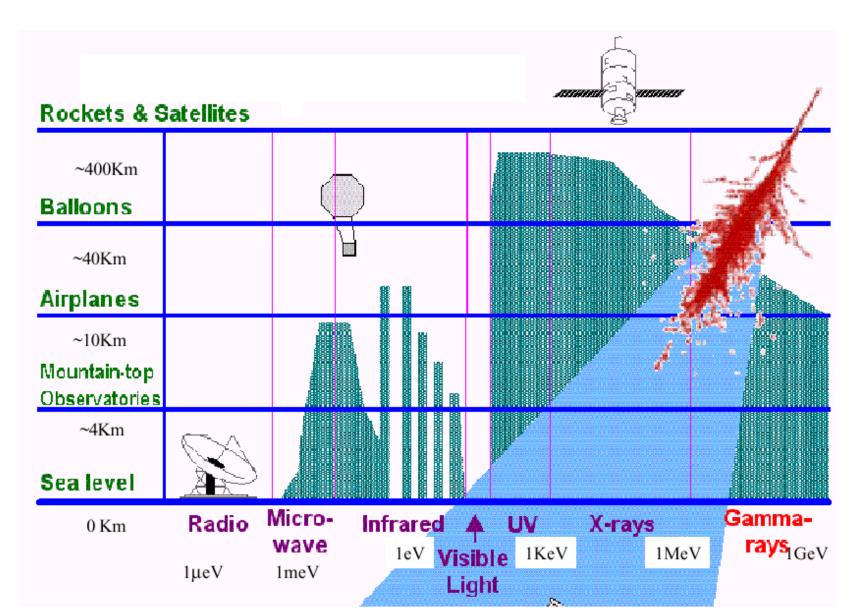
With future new detector can again hope for completely new discoveries

The high-energy γ spectrum $E_{\gamma} > 30 \text{ keV} (\lambda \sim 0.4 \text{ A}, \nu \sim 7 \text{ 10}^9 \text{ GHz})$

Although arbitrary, this limit reflects astrophysical and experimental facts:

- Thermal emission -> nonthermal emission
- Problems to concentrate photons (-> telescopes radically different from larger wavelengths)
- Large background from cosmic particles

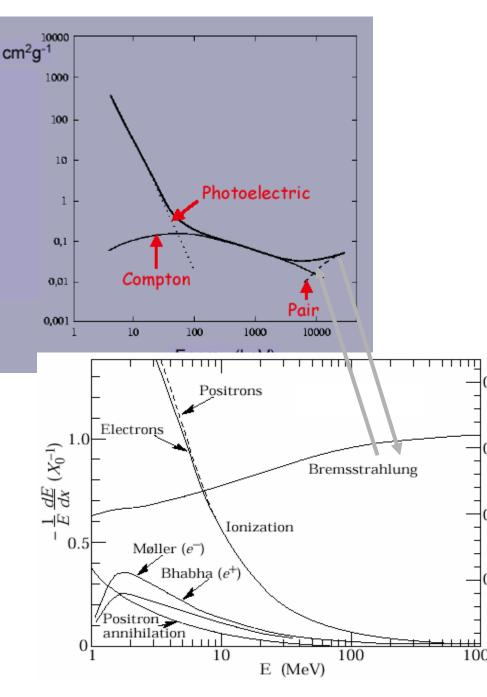
Transparency of the atmosphere



Detection of a high E photon

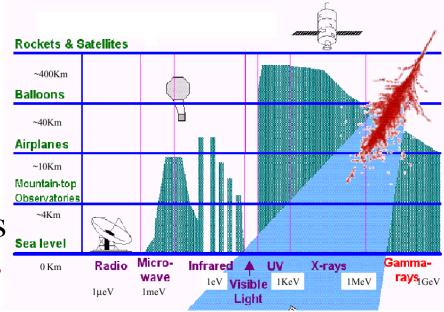
- Above the UV and below
 "50 GeV", shielding from the atmosphere
 - Below the e+e- threshold + some phase space ("10 MeV"),
 Compton/scintillation
 - Above "10 MeV", pair production
- Above "50 GeV", atmospheric showers

 Pair <-> Brem



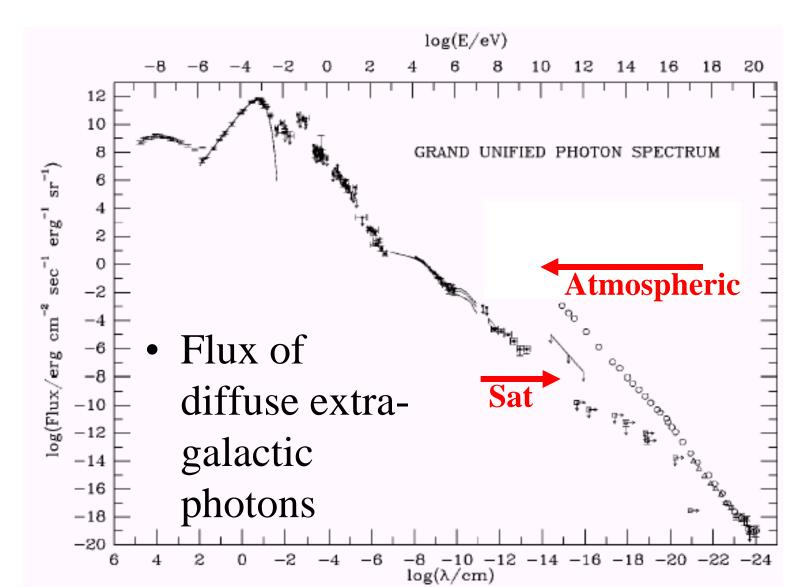
Consequences on the techniques

The earth atmosphere (28 X₀ at sea level) is opaque to X/γ Thus only a satellite-based detector can detect primary X/γ



- The fluxes of h.e. γ are low and decrease rapidly with energy
 - Vela, the strongest γ source in the sky, has a flux above 100 MeV of 1.3 10⁻⁵ photons/(cm²s), falling with E^{-1.89} => a 1m² detector would detect only 1 photon/2h above 10 GeV
 - => with the present space technology, VHE and UHE gammas can be detected only from atmospheric showers
 - Earth-based detectors, atmospheric shower satellites
- The flux from high energy cosmic rays is much larger

Satellite-based and atmospheric: complementary, w/ moving boundaries



Satellite-based detectors: figures of merit

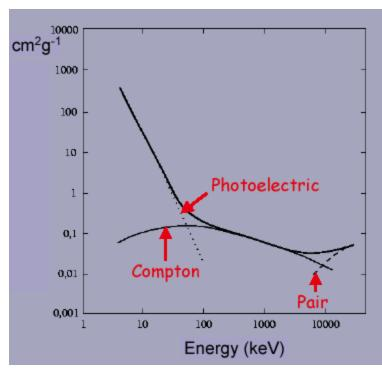
- Effective area, or equivalent area for the detection of γ $A_{eff}(E) = A x eff.$
- Angular resolution is important for identifying the γ sources and for reducing the diffuse background
- Energy resolution
- Time resolution

X detectors

- The electrons ejected or created by the incident gamma rays lose energy mainly in ionizing the surrounding atoms; secondary electrons may in turn ionize the material, producing an amplification effect
- Most space X- ray telescopes consist of detection materials which take advantage of ionization process but the way to measure the total ionization loss differ with the nature of the material

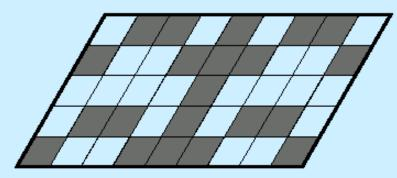
Commonly used detection devices are...

- gas detectors
- scintillation counters
- semiconductor detectors

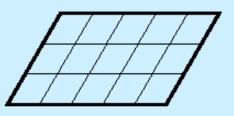


X detection (direction-sensitive)

A coded mask (array of opaque blocks) is disposed so that a point source at infinity projects on a position sensitive detector a pattern characteristic of the source direction

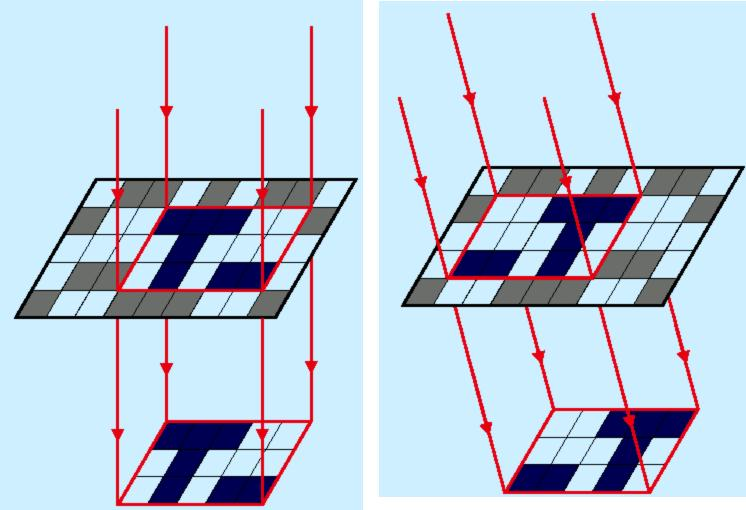


Coded mask



Position sensitive detector

X detection (direction-sensitive)



Unfolding is a nice mathematical problem $\frac{1}{18}$

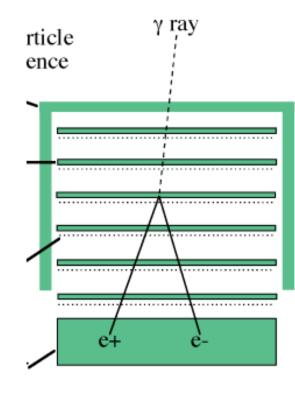
γ satellite-based detectors: engineering

- Techniques taken from particle physics
- γ direction is mostly determined by e+econversion
 - Veto against charged particles by an ACD
 - Angular resolution given by
 - Opening angle of the pair $m/E \ln(E/m)$
 - Multiple scattering $(20/p\beta) (L/X_0)^{1/2}$ (dominant)
 - => large number of thin converters, but the # of channel increases

(power consumption << 1 kW)

 If possible, a calorimeter in the bottom to get E resolution, but watch the weight (leakage => deteriorated resolution)
 Smort techniques to measure E w/o calorimeters (AGUE)

Smart techniques to measure E w/o calorimeters (AGILE)



The GLAST/Fermi observatory and the LAT

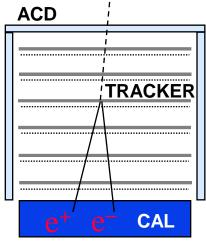


Heart of the instrument is the LAT, detecting gamma conversions γ

e Center

min)





International collaboration USA-Italy-France-Japan-Sweden (it has a small precursor: the all-Italian AGILE)

LAT overview

<u>Si-strip Tracker (TKR)</u> 18 planes XY ~ 1.7 x 1.7 m² w/ converter Single-sided Si strips 228 μm pitch, ~10⁶ channels Measurement of the gamma direction AntiCoincidence Detector (ACD) 89 scintillator tiles around the TKR Reduction of the background from charged particles



Astroparticle groups INFN/University Bari, Padova, Perugia, Pisa, Roma2, Udine/Trieste

The Silicon tracker is mainly built in Italy

Italy is also responsible for the detector simulation, event display and GRB physics

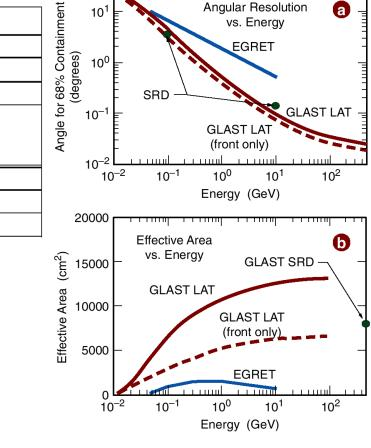
Calorimeter (CAL)

Array of 1536 CsI(TI) crystals in 8 layers Measurement of the electron energy



The Fermi LAT outperforms the previous reference, EGRET, by two orders of magnitude

Quantity	GLAST	<u>EGRET</u>		
Energy range	20 MeV- > 300 GeV	20 MeV- 30 GeV		
Energy resolution	10 % (E>100 MeV)	10%		
Peak Effective Area	> 8000 cm ² (E>1 GeV)	1500 cm ²		
Single photon angular resolution (68%, on-axis)	<3.5 deg (100 MeV) <0.15 deg (E>10 GeV)	5.8 deg (100 MeV)		
*Field of view (FOV)	> 2 sr	0.5 sr		
Time resolution	10 microseconds	0.1 milliseconds		
Dead time	< 20 microsec/event	100 ms/event		

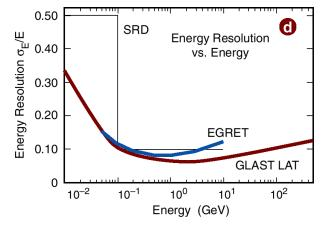


10

Angular Resolution

vs. Energy EGRET


a



Launch of GLAST/Fermi (Cape Canaveral, June 2008)



Detection of a gamma-ray



24/81

Ground-based telescopes still needed for VHE...

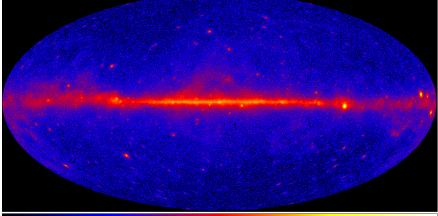
• Peak eff. area of Fermi: 0.8 m²

From strongest flare ever recorded(*) of very high energy (VHE) γ-rays:

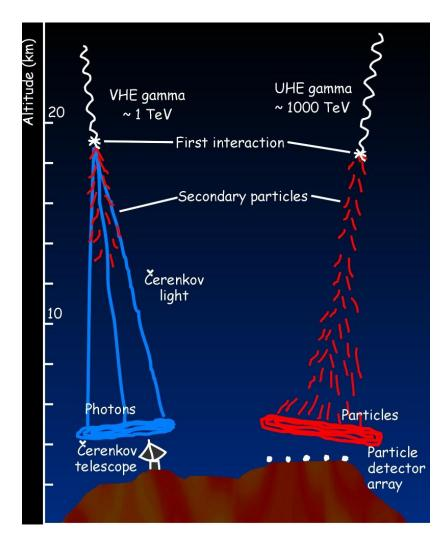
1 photon / m² in 8 h above 200 GeV (PKS 2155, July 2006)

- The strongest *steady* sources are > 1 order of magnitude weaker!
- Besides: calorimeter depth $\leq 10 X_0$
- ⇒ VHE astrophysics (in the energy region above 100 GeV) can be done only at ground
 (*) Up to November 2009...





Ground detectors: EAS vs. IACT



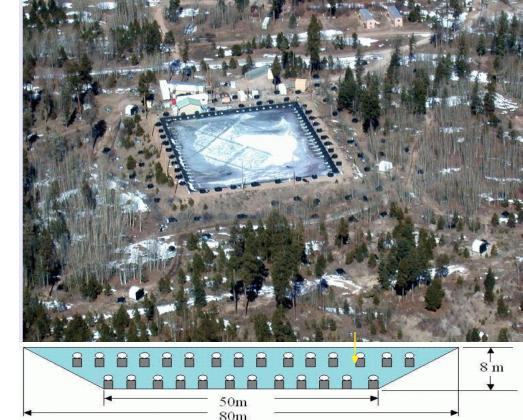
• EAS (Extensive Air Shower): detection of the charged particles in the shower

Cherenkov detectors: (IACT): detection of the Cherenkov light from charged particles in the atmospheric showers

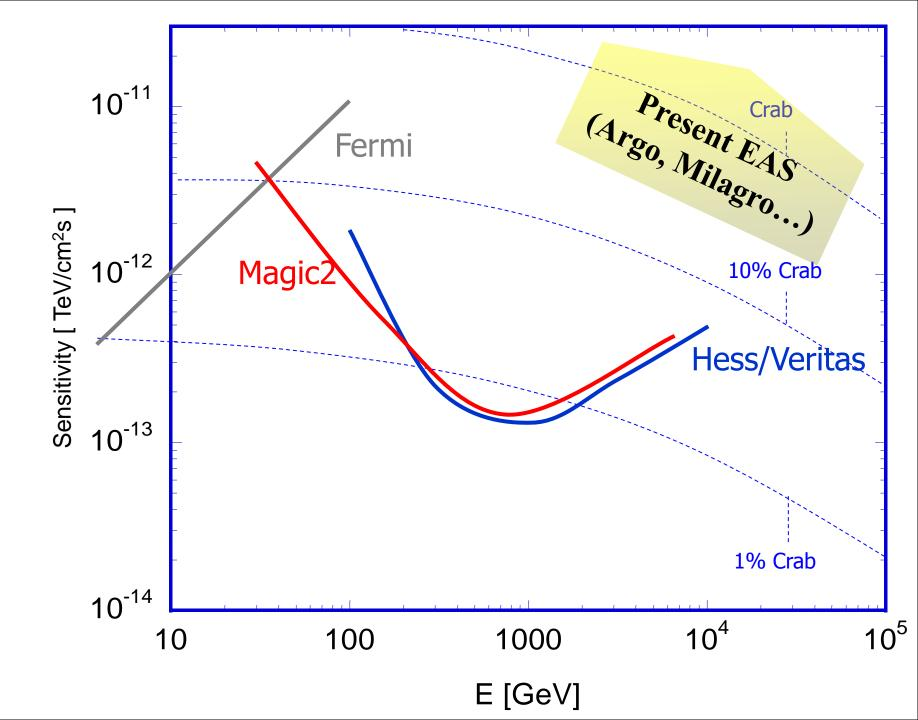
EAS

MILAGRO (New Mexico@2600m)
water Cherenkov,
60x80m^2 + outriggers,
γ/h: Muon-identification
in second layer)

Proposed: HAWC 10x bigger @ 4500m a.s.l.



TIBET-AS (@4300M A.S.L.) SCINTILLATOR-ARRAY, 350x350M² SEE: CRAB, MKN421 SOON: ARGO-YBJ 6500m² RPC

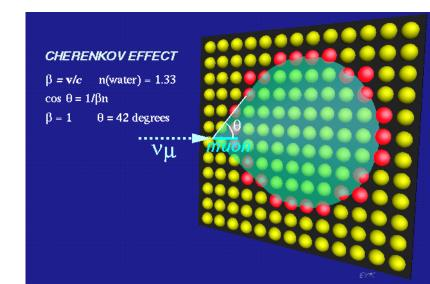


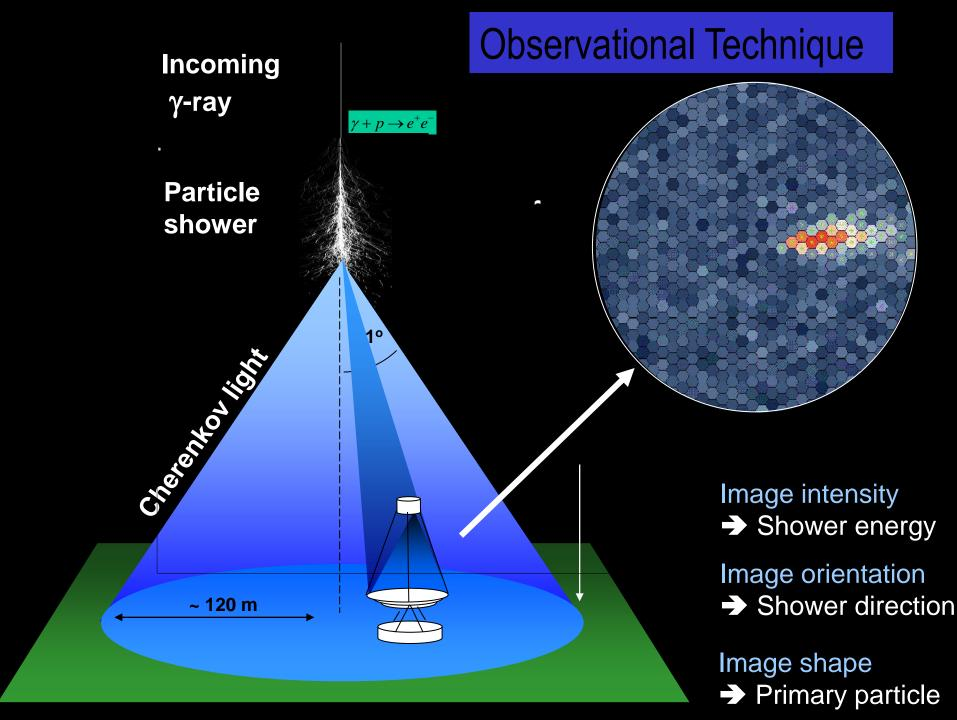
Cherenkov (Č) detectors Cherenkov light from γ showers

- Č light is produced by particles faster than light in air
- Limiting angle $\cos \theta_c \sim 1/n$

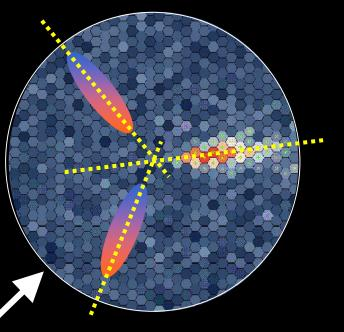
 $\Box \theta_c \sim 1^o$

- Threshold @ sea level : 21 MeV for e, 44 GeV for μ
- Maximum of a 1 TeV γ shower ~ 8 Km asl
- 200 photons/ m^2 in the visible
- Duration ~ 2 ns
- Angular spread $\sim 0.5^{\circ}$





Systems of Cherenkov telescopes



Better bkgd reduction Better angular resolution Better energy resolution

.

IACT vs Satellite

- Satellite :
 - primary detection
 - small effective area $\sim 1 m^2$
 - lower sensitivity
 - large angular opening
 - search
 - large duty-cycle
 - large cost
 - lower energy
 - low bkg



- IACT/ground based
 - secondary detection
 - huge effective area $\sim 10^4 \, m^2$
 - Higher sensitivity
 - small angular opening
 - Serendipity search
 - small duty-cycle
 - low cost
 - high energy
 - high bkg

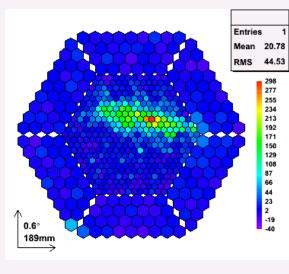




H.E.S.S.: 4 telescopes operational since 2003

The VHE connection...

VERITAS: 4 telescopes operational since 2006



3,3.5°

FoV

MAGIC

Rapid pointing - Carbon fiber structure - Active Mirror Control $\Rightarrow 20 \div 30$ seconds

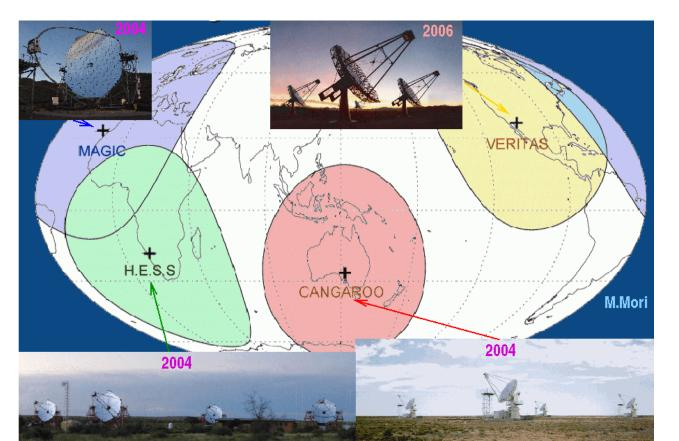
Refl. surface: 236 m², F/1, 17 m Ø

- Lasers+mechanisms for AMC

Trigger DAQ > 1 GHz Event rate ~300 Hz

Analogical

Instr.	Tels.	Tel. A	FoV	Tot A	Thresh.	PSF	Sens.
	#	(m^2)	(°)	(m^2)	$({\rm TeV})$	(°)	(%Crab)
H.E.S.S.	4	107	5	428	0.1	0.06	0.7
MAGIC	2	236	3.5	472	0.05(0.03)	0.06	0.8
VERITAS	4	106	4	424	0.1	0.07	0.7




-

MAGIC looks farthest away: z~1.2 (wrt z~0.8 Of H.E.S.S.)



Very fast movement (< 30 s)

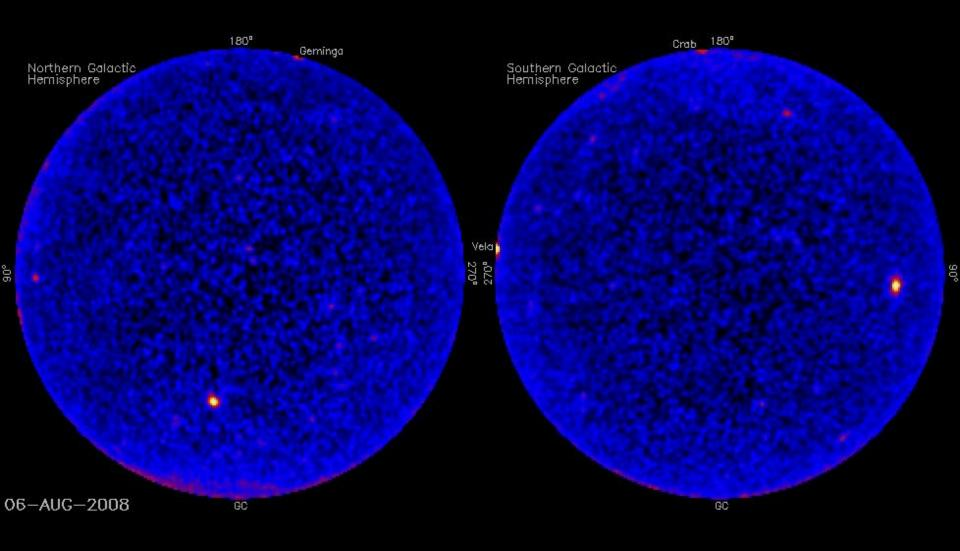


Μ

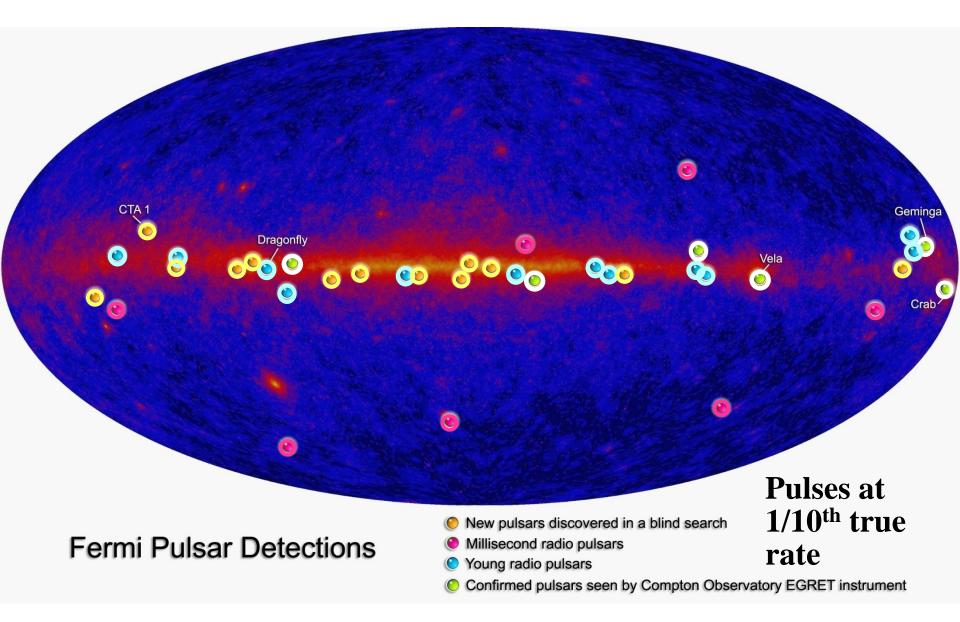
A G

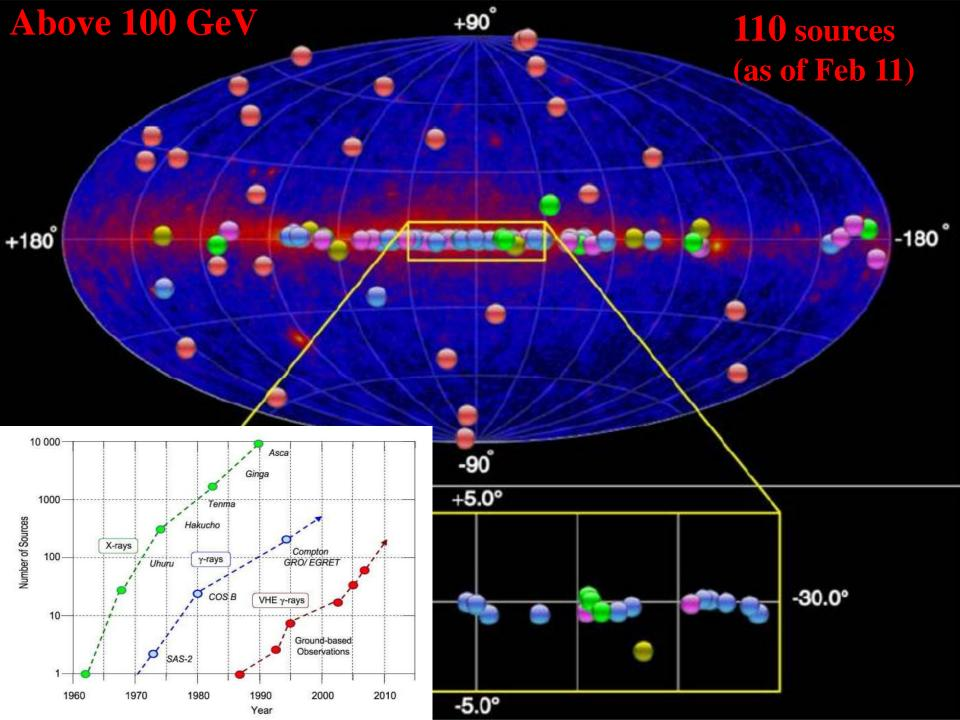
Dec 2009: release of the 1st Fermi catalog **above 100** MeV (1451 sources, more than half extragalactic: EGRETx5)

Day-by-day variability (> 1/3 extrag)




Millisecond variability





HESS' galactic scan (2003-2007)



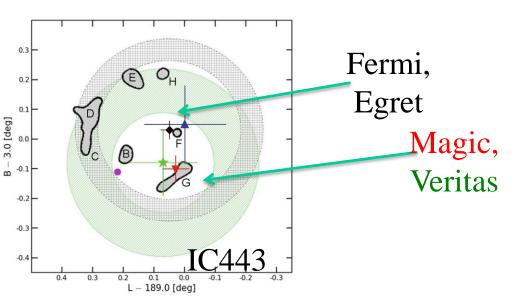
Standard Model of galactic Cosmic Rays

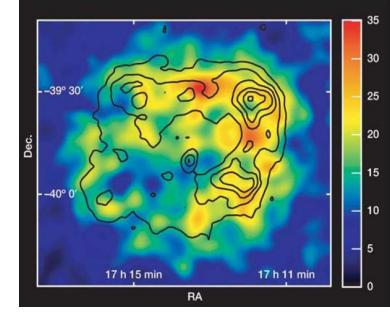
- Galaxy is a leaky box
 - Energy-dependent escape of CR from the Galaxy
 - CR source spectra dN/dE = E^{-2.1 to -2.4}, consistent w/ Fermi acceleration mechanism, (*) matches E^{-2.7} CR spectrum measured at Earth
- Supernova Remnants accelerate cosmic rays
 - Acceleration of CR in shock produced with external medium that lasts ~1000 years
 - SN rate of 1/30 years means ~30 SNR are needed to maintain cosmic ray flux
 - Confirmed by gamma-rays up to 50 TeV observed by HESS
- Model explains most observations, and is consistent with many details

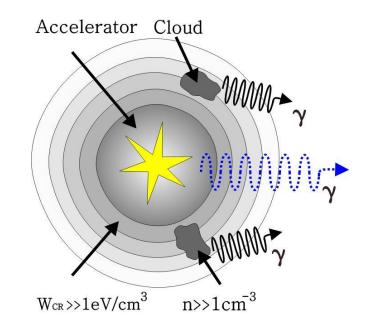
(*) <u>^</u> E. Fermi, 1949 On the Origin of the Cosmic Radiation, Phys. Rev. vol. 75, p. 1169

Sources of CR up to the knee Gamma & X spectra

- Evidence that SNR are sources of CR up to ~1000 TeV came from morphology studies of RX J1713-3946 (H.E.S.S. 2004)
- Striking evidence from the morphology of IC443 (MAGIC + Fermi/Agile 2010)

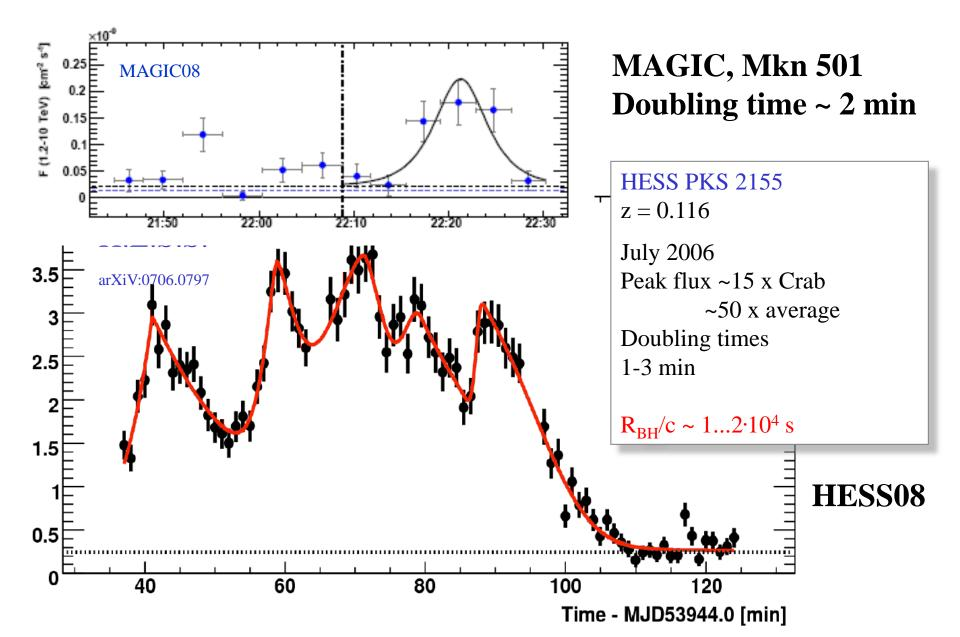




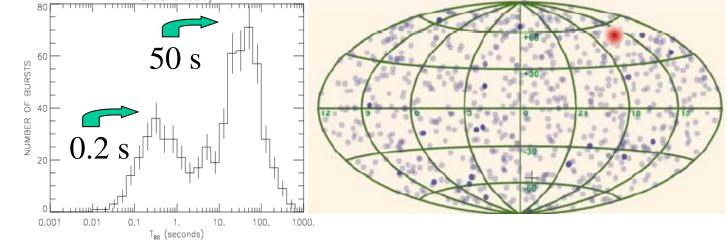




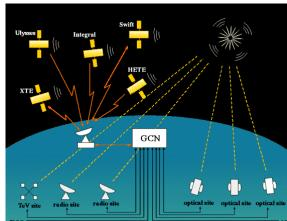
Rapid variability





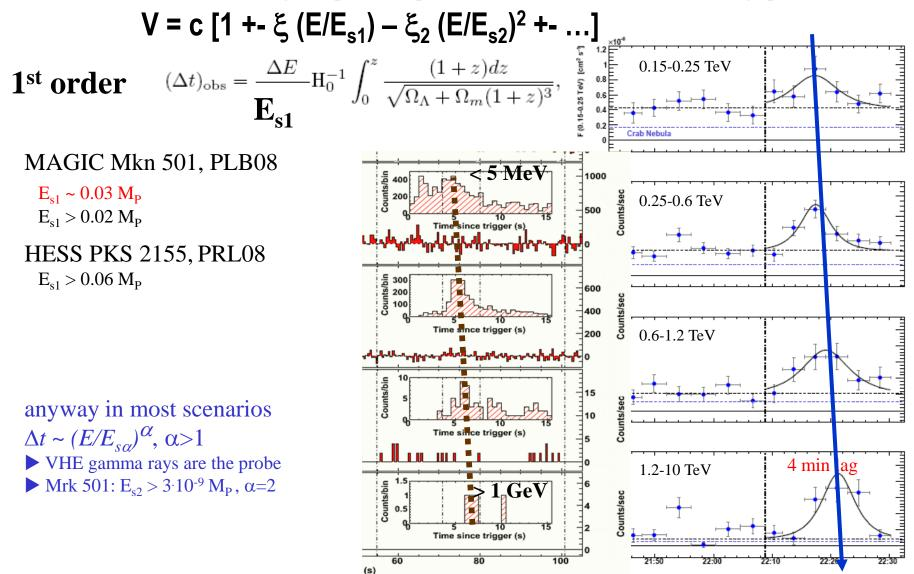


- Long GRBs (lasting > 2 s) are associated with the explosive deaths of massive stars. The core collapses, and it forms a BH or a n star. The gamma rays are produced by shock waves created from material colliding within the jet.
- Short GRBs may originate from a variety of processes
 - merger of two n stars, or the merger of a BH and a n star
 - collapse of the core of a massive star into a black hole
- Many crucial questions remain unanswered
 - What types of stars die as GRBs?
 - What is the composition of the jets?
 - How are the gamma rays in the initial burst produced?
 - What is the total energy budget of a GRB? How wide are the jet opening angles?



Violation of the Lorentz Invariance?

Light dispersion expected in some QG models, but interesting "per-se"



LIV in Fermi vs. MAGIC+HESS

• GRB080916C at $z\sim4.2$: 13.2 GeV photon detected by Fermi 16.5 s after GBM trigger.

At 1st order

$$(\Delta t)_{\rm obs} = \frac{\Delta E}{\cdot \mathbf{E_{s1}}} \mathbf{H}_0^{-1} \int_0^z \frac{(1+z)dz}{\sqrt{\Omega_{\Lambda} + \Omega_m (1+z)^3}} ~~\mathbf{z}$$

- The MAGIC result for Mkn501 at z= 0.034 is $\Delta t = (0.030 \pm 0.012)$ s/GeV; for HESS at $z\sim 0.116$, according to Ellis et al., Feb 09, $\Delta t = (0.030 \pm 0.027)$ s/GeV
- $\Box \quad \Delta t \sim (0.43 \pm 0.19) \text{ K(z) s/GeV}$

Extrapolating, you get from Fermi (26 ± 11) s (J. Ellis et al., Feb 2009)

SURPRISINGLY CONSISTENT: DIFFERENT SOURCE TYPE DIFFERENT ENERGY RANGE DIFFERENT DISTANCE

Fermi: GRB 090510 Nature 2009

- z = 0.903 ± 0.003
- prompt spectrum detected, significant deviation from Band function at high E
- High energy photon detected:
 31 GeV at T_o + 0.83 s

[expected from Ellis & al. $(12 \pm 5) s$]

tight constraint on Lorentz
 Invariance Violation:

-
$$M_{QG} > \times M_{Planck} [x = O(1)]$$



- $z = 1.8 \pm 0.4$
- one of the brightest GRBs
 observed by LAT
- after prompt phase, power-law emission persists in the LAT data as late as 1 ks post trigger:


highest E photon so far detected: 33.4 GeV, 82 s after GBM trigger

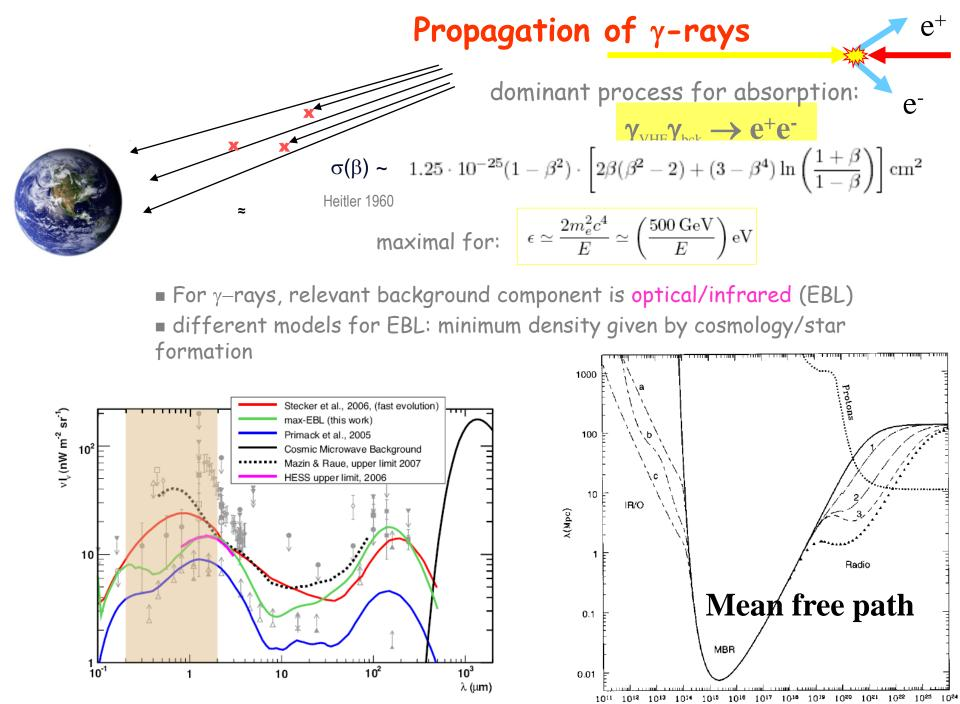
[expected from Ellis & al. $(26 \pm 13) s$]

• much weaker constraints on LIV E_s (EBL constraints)

Interpretation of the results on rapid variability

- The most likely interpretation is that the delay is due to physics at the source
 - By the way, a puzzle for astrophysicists
- However
 - We are sensitive to effects at the Planck mass scale
 - More observations of flares will clarify the situation

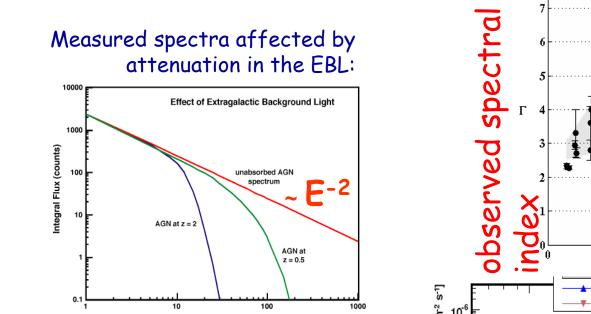




E (eV)

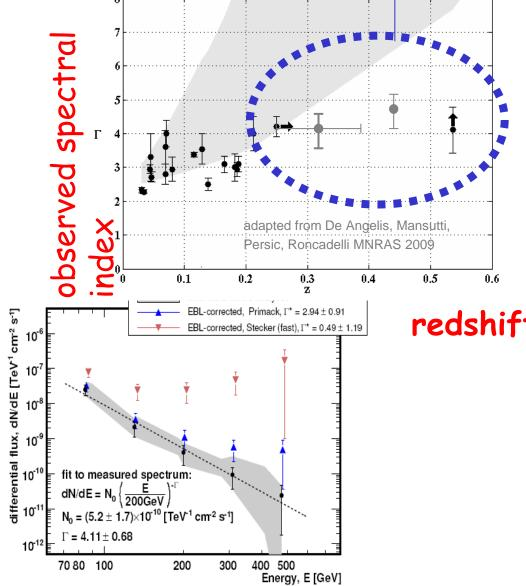
Are our AGN observations consistent with theory?

Selection bias? New physics ?

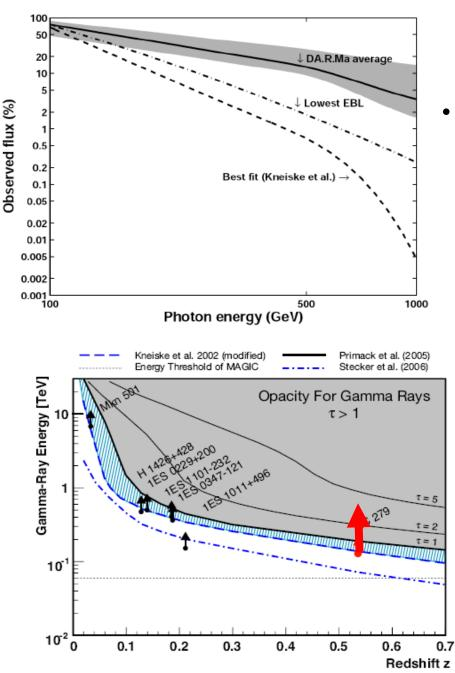


The most distant: MAGIC 3C 279 (z=0.54)

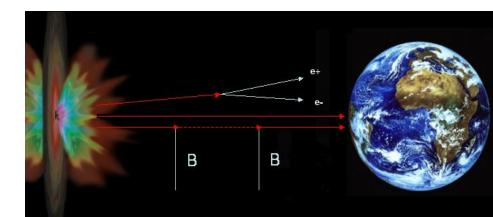
Photon Energy (GeV)



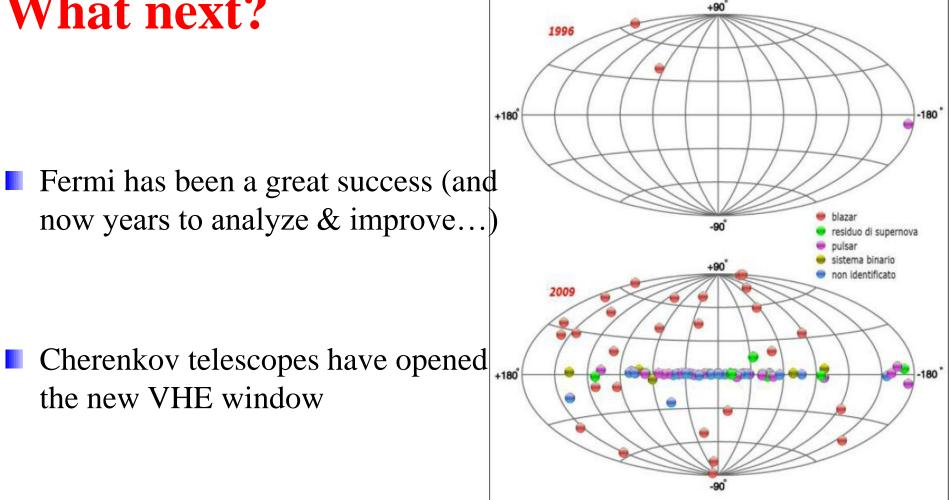
Could it be seen?



- Explanations go from the standard ones
 - very hard emission mechanisms with intrinsic slope < 1.5 (Stecker 2008)
 - Very low EBL
- to possible evidence for new physics
 - Oscillation to a light "axion"? (DA, Roncadelli & MAnsutti [DARMA], PLB2008, PRD2008)
 - » Axion emission (Hooper et al., PRD2008)



What next?



• No hope to build a 10x better satellite soon, while it is ~easy to build a 10x better Cherenkov: a huge Cherenkov Telescope Array (CTA)

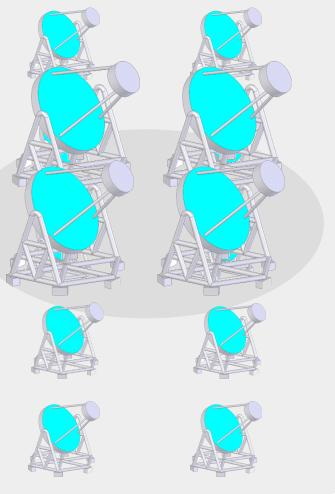
A first (minimal) design: Core Array



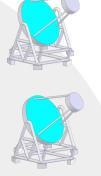




Low-energy section



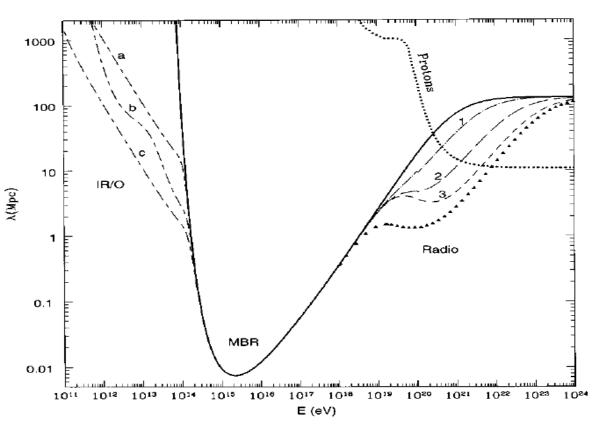
Not to scale !



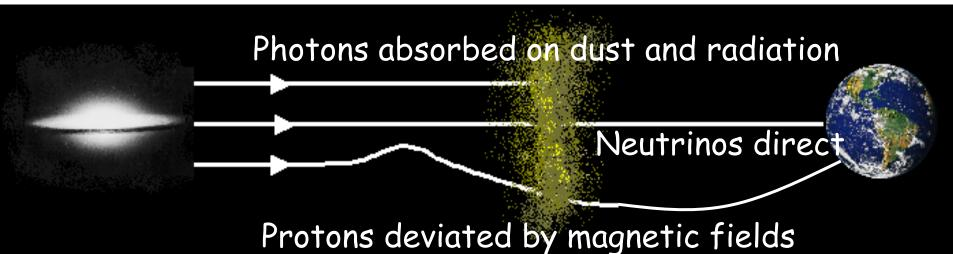
mCrab sensitivity in the 100 GeV–10 TeV domain

O(12-14m) telescopes energy threshold of some 10 GeV (a) bigger dishes (b) dense-pick and/or (c) high-QE sensors

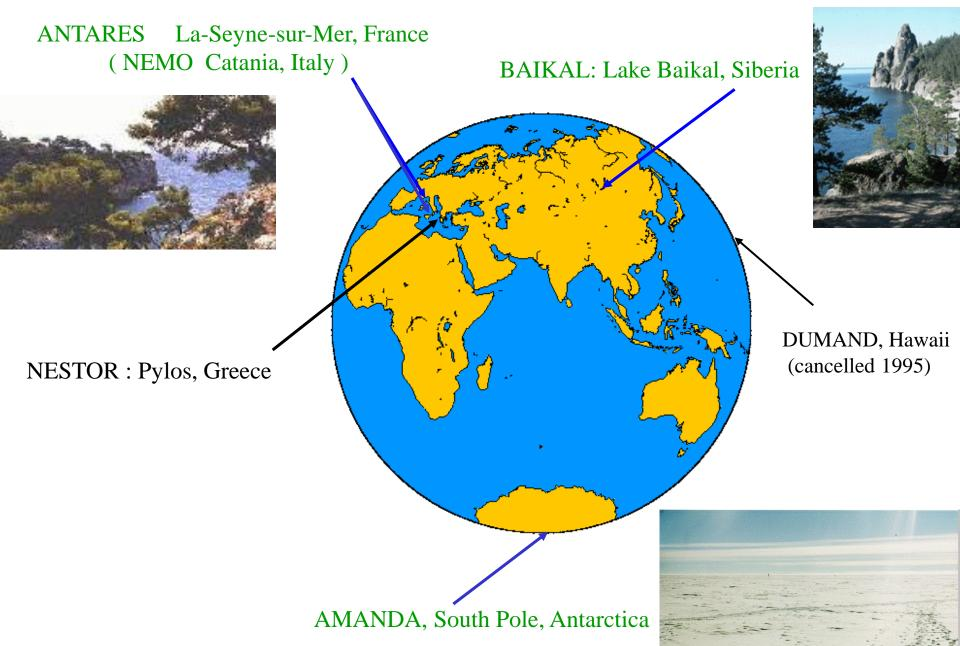
Very very high-energy section: 10 km² area at multi-TeV-energies CTA 56/81



In the 100 TeV -100 PeV region...



Neutrino Telescope Projects



AMANDA -> ICECUBE

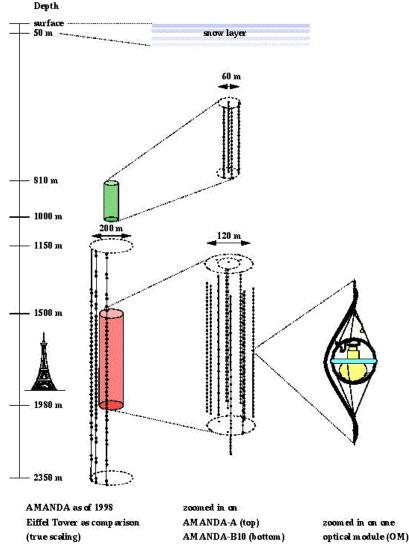
South Pole: glacial ice

1993 First strings AMANDA A1998 AMANDA B10 ~ 300 Optical Modules

2000 ~ 700 Optical Modules

→ICECUBE 8000 Optical Modules →Inaugurated in 2011

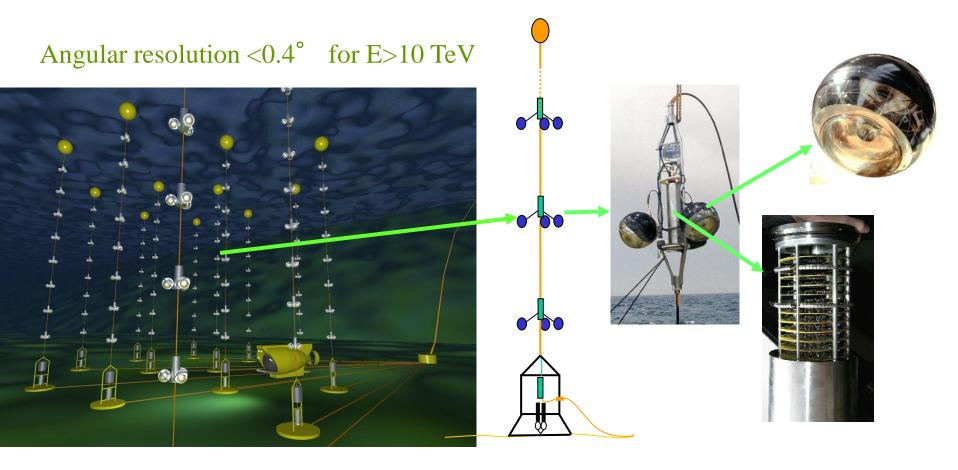




Future in v telescopes: ANTARES



- 1996 Started
 1996 2000 Site exploration and demonstrator line
 2001 2004 Construction of 10 line detector area ~0.1k
- 2001 2004 Construction of 10 line detector, area ~0.1km² on Toulon site
- future 1 km^3 in Mediterranean (2 or 3 sites)?



To know more...

- Not to ingenerate confusion, just a book
 - It's swedish, and it connects well to Martin & Shaw:
 Bengström & Goobar, Cosmology and Particle
 Astrophysics, Wiley
 - (If you don't like it, another book: Perkins, Particle Astrophysics, Oxford)

• But careful: the field is in fast evolution...